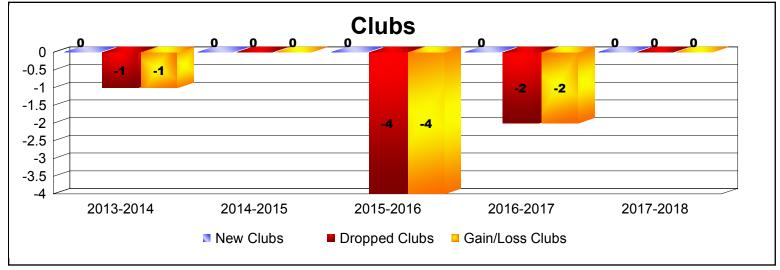
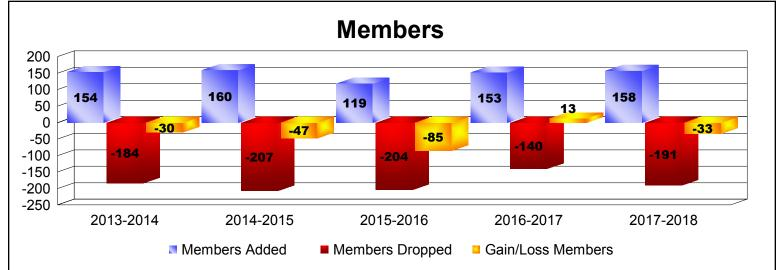
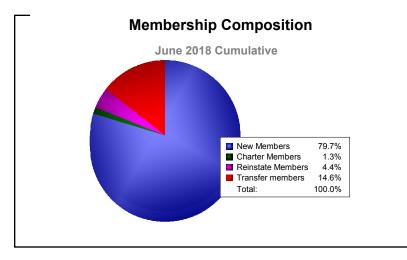
District 103 W

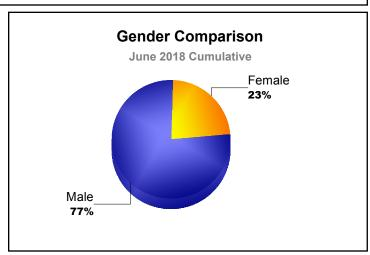
As of June 2018 Cumulative

| Year | New Clubs | Dropped Clubs | Gain/ Loss Clubs | New Members | Charter Members | Reinstate Members | Transfer Members | Total Member Added | Total Members Dropped | Gain/ Loss Members |
|-----------|--------------|------------------|------------------------|----------------|--------------------|----------------------|---------------------|--------------------------|-----------------------------|--------------------------|
| 2013-2014 | 0 | -1 | -1 | 126 | 0 | 8 | 20 | 154 | -184 | -30 |
| 2014-2015 | 0 | 0 | 0 | 124 | 0 | 3 | 33 | 160 | -207 | -47 |
| 2015-2016 | 0 | -4 | -4 | 104 | 0 | 4 | 11 | 119 | -204 | -85 |
| 2016-2017 | 0 | -2 | -2 | 128 | 1 | 6 | 18 | 153 | -140 | 13 |
| 2017-2018 | 0 | 0 | 0 | 126 | 2 | 7 | 23 | 158 | -191 | -33 |
| Average | 0 | -1 | -1 | 122 | 1 | 6 | 21 | 149 | -185 | -36 |









MBR0065 Page 1 of 1 8/27/2018 9:22:11AM